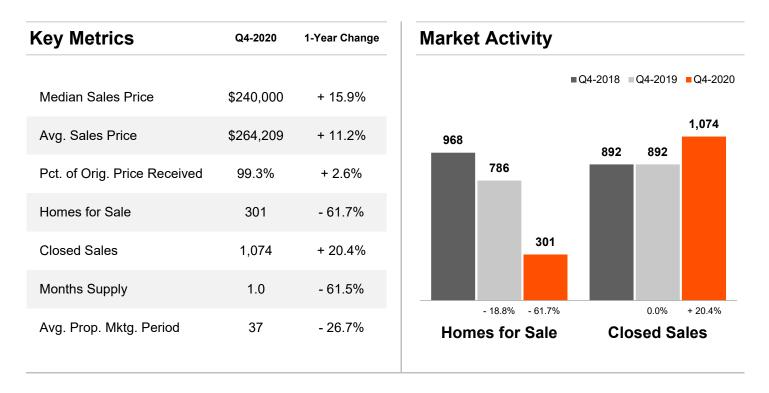
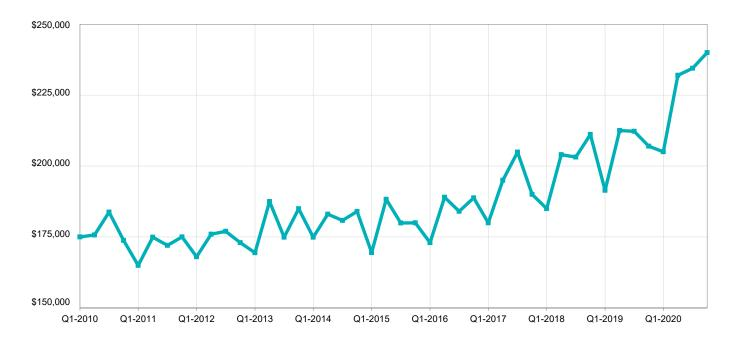
bright"

Cumberland County, PA



Historical Median Sales Price for Cumberland County, PA



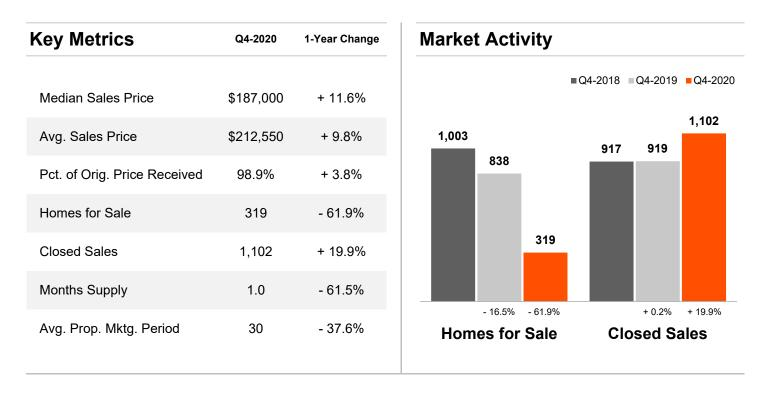


Cumberland County, PA ZIP Codes

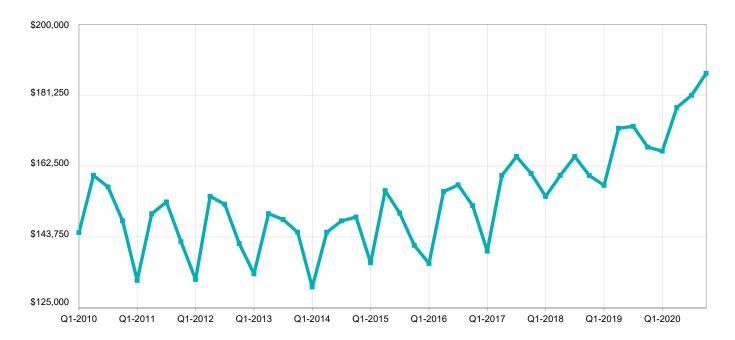
	Median Sales Price		Pct. of Orig. Price Rec'd.		Avg. Prop. Mktg. Period		Closed Sales	
	Q4-2020	1-Yr Change	Q4-2020	1-Yr Change	Q4-2020	1-Yr Change	Q4-2020	1-Yr Change
17007	\$349,875	- 9.1%	98.8%	+ 0.9%	41	+ 141.2%	18	- 33.3%
17011	\$220,000	+ 9.5%	99.2%	+ 2.5%	34	+ 6.3%	139	+ 10.3%
17013	\$210,000	+ 24.3%	97.6%	- 0.2%	40	- 42.0%	127	+ 23.3%
17015	\$276,750	+ 24.7%	97.6%	+ 0.7%	41	0.0%	92	+ 19.5%
17019							0	- 100.0%
17025	\$231,765	+ 19.2%	100.4%	+ 4.3%	12	- 76.0%	91	+ 19.7%
17043	\$235,000	+ 51.7%	97.9%	+ 5.3%	56	- 1.8%	34	+ 70.0%
17050	\$309,950	+ 9.9%	100.3%	+ 3.1%	23	- 46.5%	196	+ 21.0%
17053							0	- 100.0%
17055	\$254,000	+ 12.6%	100.6%	+ 2.1%	51	- 8.9%	211	+ 37.0%
17065	\$222,500	+ 49.8%	99.1%	+ 9.6%	55	- 32.1%	22	+ 29.4%
17070	\$175,000	- 12.5%	100.0%	+ 2.8%	13	- 68.3%	42	- 43.2%
17090							0	- 100.0%
17240	\$225,000	+ 12.6%	100.9%	+ 10.4%	4		3	
17241	\$205,450	+ 41.7%	98.4%	+ 3.1%	45	- 50.0%	26	+ 23.8%
17257	\$186,000	+ 2.2%	98.2%	+ 3.9%	45	- 31.8%	62	- 18.4%
17266							0	- 100.0%
17307							0	- 100.0%
17324	\$139,950	+ 9.8%	96.2%	+ 7.2%	103	+ 8.4%	8	- 60.0%
17372							0	- 100.0%

bright"

Dauphin County, PA



Historical Median Sales Price for Dauphin County, PA



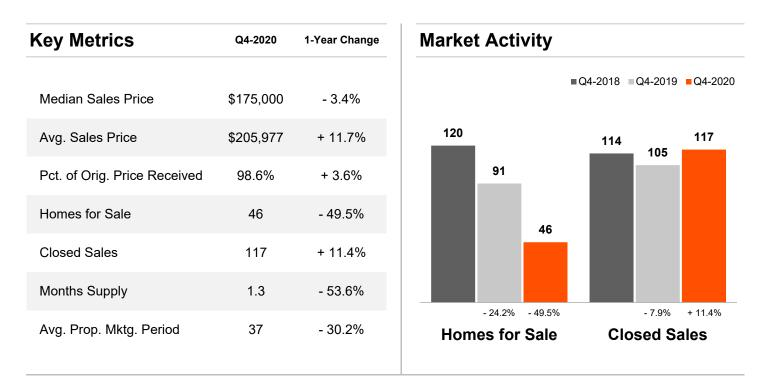


Dauphin County, PA ZIP Codes

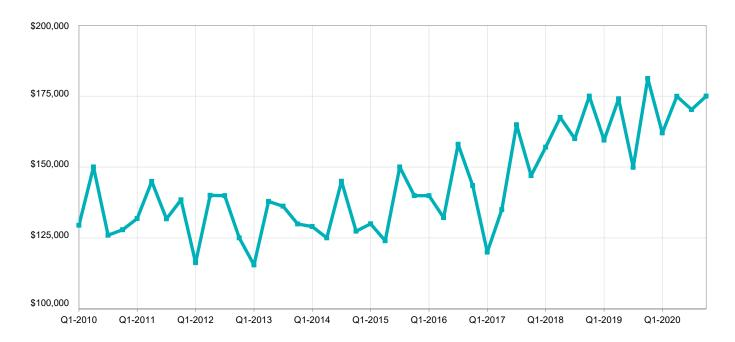
	Median Sales Price		Pct. of Orig. Price Rec'd.		Avg. Prop. Mktg. Period		Closed Sales	
	Q4-2020	1-Yr Change	Q4-2020	1-Yr Change	Q4-2020	1-Yr Change	Q4-2020	1-Yr Change
17017							0	- 100.0%
17018	\$159,900	- 18.1%	99.2%	+ 4.8%	9	- 67.9%	13	- 27.8%
17020							0	- 100.0%
17022	\$335,000	+ 45.7%	92.7%	- 4.6%	28	- 50.0%	7	- 92.0%
17023	\$140,000	+ 50.5%	100.3%	- 0.1%	22	- 79.0%	13	+ 85.7%
17028	\$235,000	+ 95.8%	100.5%	+ 15.7%	7	- 91.1%	8	+ 60.0%
17030	\$109,995	+ 35.0%	137.7%	+ 44.8%	80	+ 196.3%	1	- 50.0%
17032	\$237,500	+ 30.1%	99.5%	+ 3.9%	24	- 50.0%	13	- 18.8%
17033	\$228,000	- 21.2%	95.1%	+ 1.6%	24	- 61.3%	36	+ 12.5%
17034	\$106,000	+ 45.2%	97.1%	+ 7.1%	17	- 68.5%	11	+ 22.2%
17036	\$250,000	+ 8.7%	99.0%	+ 2.7%	25	- 39.0%	82	- 3.5%
17048	\$107,022	+ 82.9%	102.4%	+ 25.5%	37	- 39.3%	9	+ 125.0%
17057	\$156,250	+ 12.8%	98.3%	+ 2.1%	28	- 39.1%	90	+ 26.8%
17061	\$137,500	+ 37.5%	100.9%	+ 7.7%	54		10	
17078	\$199,000	- 9.5%	99.2%	+ 1.6%	13	- 72.9%	5	- 93.0%
17098	\$89,750	- 13.3%	93.2%	+ 4.6%	23	- 73.9%	6	- 25.0%
17101	\$144,000	+ 5.1%	94.1%	+ 3.1%	96	- 12.7%	3	+ 50.0%
17102	\$142,250	+ 21.1%	96.5%	+ 0.4%	40	- 11.1%	46	+ 91.7%
17103	\$60,000	+ 20.0%	93.1%	- 0.2%	29	- 17.1%	41	+ 64.0%
17104	\$96,500	+ 75.8%	94.8%	+ 8.0%	32	- 48.4%	56	+ 1.8%
17109	\$175,000	+ 9.4%	102.0%	+ 7.0%	13	- 55.2%	87	+ 26.1%
17110	\$170,250	+ 8.6%	99.0%	+ 5.0%	30	- 45.5%	142	+ 12.7%
17111	\$225,000	+ 16.6%	100.6%	+ 3.4%	35	- 25.5%	158	+ 24.4%
17112	\$254,000	+ 11.9%	100.6%	+ 3.0%	38	- 20.8%	214	+ 29.7%
17113	\$119,900	+ 2.5%	97.2%	+ 1.9%	22	- 52.2%	47	+ 42.4%
17129							0	
17502							0	- 100.0%
17830							0	
17980							0	- 100.0%

bright"

Perry County, PA



Historical Median Sales Price for Perry County, PA





Perry County, PA ZIP Codes

	Median Sales Price		Pct. of Orig. Price Rec'd.		Avg. Prop. Mktg. Period		Closed Sales	
	Q4-2020	1-Yr Change	Q4-2020	1-Yr Change	Q4-2020	1-Yr Change	Q4-2020	1-Yr Change
17006	\$24,900	- 75.1%	83.3%	- 15.9%	60	+ 445.5%	1	- 66.7%
17020	\$175,000	+ 19.6%	99.9%	- 1.2%	45	+ 50.0%	21	- 12.5%
17021	\$75,000		93.8%		50		1	
17024	\$235,750	+ 96.5%	97.0%	+ 9.7%	140	+ 191.7%	3	0.0%
17037	\$121,000	- 42.5%	100.0%	+ 11.9%	5	- 93.2%	1	- 75.0%
17040	\$179,900	- 34.6%	97.4%	+ 0.8%	17	- 45.2%	11	+ 175.0%
17045	\$192,800	+ 7.2%	96.3%	+ 12.6%	64	+ 39.1%	12	+ 300.0%
17047	\$172,450	- 20.5%	94.4%	- 3.2%	18	- 61.7%	2	- 33.3%
17053	\$170,000	- 14.6%	100.1%	+ 10.0%	10	- 88.4%	15	- 25.0%
17062	\$182,400	+ 32.2%	101.9%	+ 20.0%	23	- 57.4%	12	+ 200.0%
17068	\$124,500	- 33.9%	94.8%	+ 1.6%	20	- 68.8%	4	- 63.6%
17074	\$157,400	+ 8.2%	99.0%	+ 7.1%	42	- 4.5%	20	+ 53.8%
17090	\$279,900	+ 48.9%	97.6%	- 0.2%	34	- 39.3%	14	- 6.7%